

Single sink - Stainless Steel

38 400 003



- under-mounted
- 400 x 400 mm
- sink depth 175 mmsuitable for base units 450 mm
- radius 12 mm
- Drain and overflow set not included in the scope of supply. See Required miscellaneous.

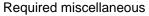
Drain and overflow set not included in the scope of supply. See Required miscellaneous.

Required miscellaneous



 Pop-up waste and overflow with electronic control - Stainless Steel
 10 410 003-85

 •3½" electronic drain valve (TouchFlow)





Pop-up waste and overflow with
knob - Stainless Steel
•3½" strainer waste valve10 405 003-85
10 405 003-85

Required miscellaneous



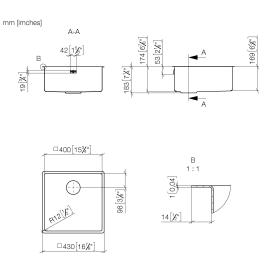
Pop-up waste and overflow closable by hand - Stainless Steel •3½" drain valve closable by hand

10 400 003-85



Single sink - Stainless Steel

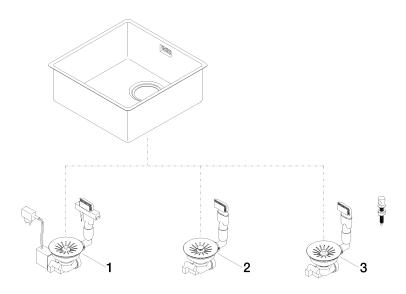
38 400 003





Single sink - Stainless Steel

38 400 003



Spare parts list

No.	Item Number	Name	Quantity used	Delivery time
1	10 410 003-85	Pop-up waste and overflow with electronic control - Stainless Steel	1	2
2	10 400 003-85	Pop-up waste and overflow closable by hand - Stainless Steel	1	2
3	10 405 003-85	Pop-up waste and overflow with knob - Stainless Steel	1	2